

# Produktinformation



Forschungsprodukte & Biochemikalien



Zellkultur & Verbrauchsmaterial



Diagnostik & molekulare Diagnostik



Laborgeräte & Service

Weitere Information auf den folgenden Seiten! See the following pages for more information!



### Lieferung & Zahlungsart

siehe unsere Liefer- und Versandbedingungen

## Zuschläge

- Mindermengenzuschlag
- Trockeneiszuschlag
- Gefahrgutzuschlag
- Expressversand

### SZABO-SCANDIC HandelsgmbH

Quellenstraße 110, A-1100 Wien

T. +43(0)1 489 3961-0

F. +43(0)1 489 3961-7

mail@szabo-scandic.com

www.szabo-scandic.com

linkedin.com/company/szaboscandic in





# **DATA SHEET**

### GFH12 Recombinant Human IL-2

#### Description

Interleukin-2 (IL-2) is an immunomodulatory cytokine that is produced by lymphocytes. IL-2 signals through the IL-2R receptor to induce activated T cell proliferation and promote T cell differentiation. IL-2 also stimulates the proliferation and differentiation of B cells, Natural Killer cells, monocytes, and macrophages.

Length134 aaMolecular Weight15.5 kDaSourceE. coliAccession NumberP60568

**Purity** ≥95% determined by reducing and non-reducing SDS-PAGE

#### **Specifications**

Alternative Names Interleukin-2, interleukin 2, IL 2, IL 2, T cell growth factor, TCGF, Aldesleukin

Biological Activity Human IL-2 is fully biologically active when compared to standard. The activity is determined by the ability to

induce CTLL-2 cells proliferation and it is typically less than 3 ng/ml. This corresponds to an expected specific

activity of 3.3 x 105 units/mg.

Endotoxin Level ≤1.00 EU/µg as measured by kinetic LAL

Formulation Lyophilized from a sterile (0.2 micron) filtered aqueous solution containing 0.1% Trifluoroacetic Acid (TFA)

AA Sequence MAPTSSSTKK TQLQLEHLLL DLQMILNGIN NYKNPKLTRM LTFKFYMPKK ATELKHLQCL

EEELKPLEEV LNLAQSKNFH LRPRDLISNI NVIVLELKGS ETTFMCEYAD ETATIVEFLN

RWITFCQSII STLT

#### **Preparation and Storage**

**Reconstitution** Centrifuge vial before opening. When reconstituting the product, gently pipet and wash down the sides of the

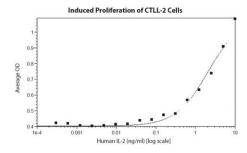
vial to ensure full recovery of the protein into solution. It is recommended to reconstitute the lyophilized product with sterile 10 mM HCI at 0.1 mg/ml, which can be further diluted into other aqueous solutions.

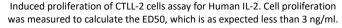
**Stability and Storage** 12 months from date of receipt when stored at -20°C to -80°C as supplied.

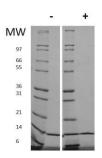
1 month when stored at 4°C after reconstituting as directed.

3 months when stored at -20°C to -80°C after reconstituting as directed.

### Data







Non-reducing (-) and reducing (+) conditions in a 4 - 20% Tris-Glycine gel stained with Coomassie Blue. 1 µg of protein was loaded in each lane. Human IL-2 has a predicted Mw of 15.5 kDa.