

# Produktinformation



Forschungsprodukte & Biochemikalien



Zellkultur & Verbrauchsmaterial



Diagnostik & molekulare Diagnostik



Laborgeräte & Service

Weitere Information auf den folgenden Seiten! See the following pages for more information!



### Lieferung & Zahlungsart

siehe unsere Liefer- und Versandbedingungen

## Zuschläge

- Mindermengenzuschlag
- Trockeneiszuschlag
- Gefahrgutzuschlag
- Expressversand

### SZABO-SCANDIC HandelsgmbH

Quellenstraße 110, A-1100 Wien

T. +43(0)1 489 3961-0

F. +43(0)1 489 3961-7

mail@szabo-scandic.com

www.szabo-scandic.com

linkedin.com/company/szaboscandic in





## **DATA SHEET**

### **GFH131**

## Recombinant Human MCP-3 / CCL7

### Description

Monocyte Chemotactic Protein 3 (MCP-3), also known as CCL7, is produced by macrophages and tumor cell lines. MCP-3 signals through the G protein-coupled receptors CCR1, CCR2, and CCR3. MCP-3 chemoattracts monocytes and regulates macrophage function during inflammation and metastasis.

Length76 aaMolecular Weight9.0 kDaSourceE. coliAccession NumberQ7Z7Q8

**Purity** ≥95% determined by reducing and non-reducing SDS-PAGE

#### **Specifications**

Alternative Names Monocyte Chemotactic Protein 1, CCL2, JE, MCAF

Biological Activity Human MCP-3 is fully biologically active when compared to standard. The activity is determined by the ability

to induce chemotaxis of THP-1 cells.

Endotoxin Level ≤1.00 EU/µg as measured by kinetic LAL

Formulation Lyophilized from a sterile (0.2 micron) filtered aqueous solution containing 0.1% Trifluoroacetic Acid (TFA)

AA Sequence QPVGINTSTT CCYRFINKKI PKQRLESYRR TTSSHCPREA VIFKTKLDKE ICADPTQKWV

QDFMKHLDKK TQTPKL

#### **Preparation and Storage**

**Reconstitution** Centrifuge vial before opening. When reconstituting the product, gently pipet and wash down the sides of the

vial to ensure full recovery of the protein into solution. It is recommended to reconstitute the lyophilized

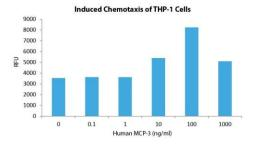
product with sterile water at 0.1 mg/ml, which can be further diluted into other aqueous solutions.

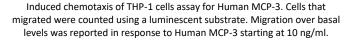
**Stability and Storage** 12 months from date of receipt when stored at -20°C to -80°C as supplied.


1 month when stored at 4°C after reconstituting as directed.

3 months when stored at -20°C to -80°C after reconstituting as directed.

#### Data







Non-reducing (-) and reducing (+) conditions in a 4 - 20% Tris-Glycine gel stained with Coomassie Blue. 1 µg of protein was loaded in each lane. Human MCP-3 has a predicted Mw of 9 kDa.