

Produktinformation



Forschungsprodukte & Biochemikalien



Zellkultur & Verbrauchsmaterial



Diagnostik & molekulare Diagnostik



Laborgeräte & Service

Weitere Information auf den folgenden Seiten! See the following pages for more information!



Lieferung & Zahlungsart

siehe unsere Liefer- und Versandbedingungen

Zuschläge

- Mindermengenzuschlag
- Trockeneiszuschlag
- Gefahrgutzuschlag
- Expressversand

SZABO-SCANDIC HandelsgmbH

Quellenstraße 110, A-1100 Wien

T. +43(0)1 489 3961-0

F. +43(0)1 489 3961-7

mail@szabo-scandic.com

www.szabo-scandic.com

linkedin.com/company/szaboscandic in





DATA SHEET

GFH81AF

Recombinant Human Persephin (Animal-Free)

Description

Persephin is a neurotrophic factor of the glial cell line-derived neurotrophic factor (GDNF) family. Persephin promotes survival and growth of dopaminergic and motor neurons, but not peripheral neurons. Persephin is a ligand for the RET receptor tyrosine kinase.

This product is produced with no animal derived raw products. All processing and handling employs animal free equipment and animal free protocols.

Length97 / 194 aaMolecular Weight10.4 / 20.8 kDaSourceE. coliAccession NumberO60542

Purity ≥95% determined by reducing and non-reducing SDS-PAGE

Specifications

Alternative Names PSP

Biological Activity Human Persephin (Animal-Free) is fully biologically active when compared to standard. The activity is

determined by the ability to induce TT cells proliferation and it is typically less than 20 ng/ml. This corresponds

to an expected specific activity of 4.0 x 10⁴ units/mg.

Endotoxin Level ≤1.00 EU/µg as measured by kinetic LAL

Formulation Lyophilized from a sterile (0.2 micron) filtered aqueous solution containing 0.1% Trifluoroacetic Acid (TFA)

AA Sequence MALSGPCQLW SLTLSVAELG LGYASEEKVI FRYCAGSCPR GARTQHGLAL ARLQGQGRAH

GGPCCRPTRY TDVAFLDDRHRWQRLPQLSA AACGCGG

Preparation and Storage

Reconstitution Centrifuge vial before opening. When reconstituting the product, gently pipet and wash down the sides of the

vial to ensure full recovery of the protein into solution. It is recommended to reconstitute the lyophilized

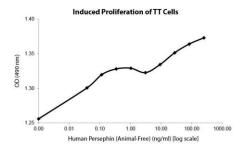
product with sterile water at 0.1 mg/ml, which can be further diluted into other aqueous solutions.

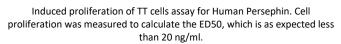
Stability and Storage 12 months from date of receipt when stored at -20°C to -80°C as supplied.


1 month when stored at 4°C after reconstituting as directed.

3 months when stored at -20°C to -80°C after reconstituting as directed.

Data







Non-reducing (-) and reducing (+) conditions in a 4 - 20% Tris-Glycine gel stained with Coomassie Blue. 1 μ g of protein was loaded in each lane. Human Persephin has a predicted Mw of 20.8 kDa (each monomer is 10.4 kDa).