

Produktinformation



Forschungsprodukte & Biochemikalien



Zellkultur & Verbrauchsmaterial



Diagnostik & molekulare Diagnostik



Laborgeräte & Service

Weitere Information auf den folgenden Seiten! See the following pages for more information!



Lieferung & Zahlungsart

siehe unsere Liefer- und Versandbedingungen

Zuschläge

- Mindermengenzuschlag
- Trockeneiszuschlag
- Gefahrgutzuschlag
- Expressversand

SZABO-SCANDIC HandelsgmbH

Quellenstraße 110, A-1100 Wien

T. +43(0)1 489 3961-0

F. +43(0)1 489 3961-7

mail@szabo-scandic.com

www.szabo-scandic.com

linkedin.com/company/szaboscandic in





DATA SHEET

GFM29AF

Recombinant Mouse Activin A (Animal-Free)

Description

Activin A is a member of the Transforming Growth Factor β (TGF- β) family of proteins with a wide range of biological activities. Activins are produced in many tissue types including the skin, gonads, lungs, and pituitary gland. Activins interact with receptor type I and type II serine/threonine protein kinases, to activate SMAD signaling and regulate diverse cellular functions, such as cell proliferation, differentiation, wound healing, apoptosis, and metabolism. Activin A is a homodimer comprised of two activin β A chains. Mouse Activin A shares 100% amino acid sequence identity with human, rat, porcine, bovine, and feline Activin A proteins.

This product is produced with no animal derived raw products. All processing and handling employs animal free equipment and animal free protocols.

Length117 / 234 aaMolecular Weight13.1 / 26.2 kDaSourceE. coli

Accession Number Q04998

Purity ≥95% determined by reducing and non-reducing SDS-PAGE

Specifications

Alternative Names Inhibin β-1, FRP, FSH-releasing protein, EDF, erythroid differentiation factor, FRP, follicle stimulating hormone

releasing protein, Activin-A

Biological Activity Mouse Activin A is fully biologically active when compared to standard. The activity is determined by using a

cytotoxicity assay using MPC-11 cells and it is typically less than 10 ng/ml. This corresponds to an expected

specific activity of 1 x 105 units/mg.

Endotoxin Level ≤1.00 EU/µg as measured by kinetic LAL

Formulation Lyophilized from a sterile (0.2 micron) filtered aqueous solution containing 0.1% Trifluoroacetic Acid (TFA)

AA Sequence MGLECDGKVN ICCKKQFFVS FKDIGWNDWI IAPSGYHANY CEGECPSHIA GTSGSSLSFH

STVINHYRMR GHSPFANLKS CCVPTKLRPM SMLYYDDGQN IIKKDIQNMI VEECGCS

Preparation and Storage

Reconstitution Centrifuge vial before opening. When reconstituting the product, gently pipet and wash down the sides of the

vial to ensure full recovery of the protein into solution. It is recommended to reconstitute the lyophilized

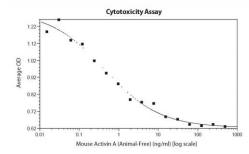
product with sterile water at 0.1 mg/ml, which can be further diluted into other aqueous solutions.

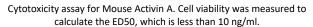
Stability and Storage 12 months from date of receipt when stored at -20°C to -80°C as supplied.

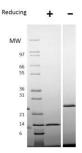
1 month when stored at 4°C after reconstituting as directed.

3 months when stored at -20°C to -80°C after reconstituting as directed.

Data







Non-reducing (-) and reducing (+) conditions in a 4 - 20% Tris-Glycine gel stained with Coomassie Blue. 1 µg of protein was loaded in each lane. Human Activin A has a predicted Mw of 26.2 kDa (each monomer is 13.1 kDa).