

Produktinformation



Forschungsprodukte & Biochemikalien



Zellkultur & Verbrauchsmaterial



Diagnostik & molekulare Diagnostik



Laborgeräte & Service

Weitere Information auf den folgenden Seiten! See the following pages for more information!



Lieferung & Zahlungsart

siehe unsere Liefer- und Versandbedingungen

Zuschläge

- Mindermengenzuschlag
- Trockeneiszuschlag
- Gefahrgutzuschlag
- Expressversand

SZABO-SCANDIC HandelsgmbH

Quellenstraße 110, A-1100 Wien

T. +43(0)1 489 3961-0

F. +43(0)1 489 3961-7

mail@szabo-scandic.com

www.szabo-scandic.com

linkedin.com/company/szaboscandic in





DATA SHEET

GFR38AF

Recombinant Rat IL-2 (Animal-Free)

Description

Interleukin-2 (IL-2) is an immunomodulatory cytokine that is produced by lymphocytes. IL-2 signals through the IL-2R receptor to induce activated T cell proliferation and promote T cell differentiation. IL-2 also stimulates the proliferation and differentiation of B cells, Natural Killer cells, monocytes, and macrophages.

This product is produced with no animal derived raw products. All processing and handling employs animal free equipment and animal free protocols.

Length136 aaMolecular Weight15.6 kDaSourceE. coliAccession NumberP17108

Purity ≥95% determined by reducing and non-reducing SDS-PAGE

Specifications

Alternative Names Interleukin-2, interleukin 2, IL2, IL 2, T cell growth factor, TCGF, Aldesleukin

Biological Activity Rat IL-2 is fully biologically active when compared to standard. The activity is determined by the ability to

induce CTLL-2 cells proliferation and it is typically less than 5 ng/ml.

Endotoxin Level ≤1.00 EU/µg as measured by kinetic LAL

Formulation Lyophilized from a sterile (0.2 micron) filtered aqueous solution containing 0.1% Trifluoroacetic Acid (TFA)

AA Sequence MAPTSSPAKE TQQHLEQLLL DLQVLLRGID NYKNLKLPMM LTFKFYLPKQ ATELKHLQCL

ENELGALQRV LDLTQSKSFH LEDAGNFISN IRVTVVKLKG SENKFECQFD DEPATVVEFL

RRWIAICQSI ISTMTQ

Preparation and Storage

ReconstitutionCentrifuge vial before opening. When reconstituting the product, gently pipet and wash down the sides of the vial to ensure full recovery of the protein into solution. It is recommended to reconstitute the lyophilized

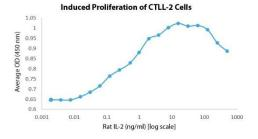
product with sterile 10 mM HCl at 0.1 mg/ml, which can be further diluted into other aqueous solutions.

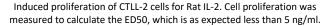
Stability and Storage 12 months from date of receipt when stored at -20°C to -80°C as supplied.


1 month when stored at 4°C after reconstituting as directed.

3 months when stored at -20°C to -80°C after reconstituting as directed.

Data







Non-reducing (-) and reducing (+) conditions in a 4 - 20% Tris-Glycine gel stained with Coomassie Blue. 1 μ g of protein was loaded in each lane. Rat IL-2 has a predicted Mw of 15.6 kDa.